70" CARLYLE OVAL RESIN FREESTANDING TUB

Cat. No. RTOVN70-OF





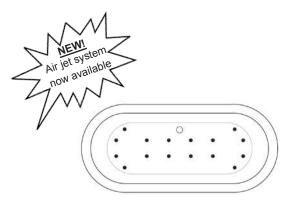
L: 70-5/8" W: 37-1/8" H: 20-½"

Water depth: 16-1/2" to top of tub Water depth: 14" to overflow

The following is recommended for RTOVN70- soaking tubs:

- •Faucets: part #7082 or 7088
- •Use with Freestanding Bath Supplies: part #4502
- •Freestanding tub fillers:part #7901, 7922 or 7952 (Does not need bath supplies)

Gallon Capacity: 68
Shipping Weight: 355 lbs.
Empty Weight: 255 lbs.
Filled Weight: 823 lbs.



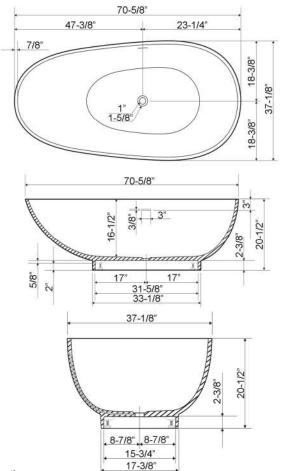
(Air jet configuration if system is added, more info on page 2.)

Features:

- ► Made of poly-resin blend that is the same color throughout
- ▶ 7/8" thick at rim
- ► Availiable in matte or gloss finish
- ► No faucet holes
- ► Built-in overflow slot
- ► Includes white pop-up drain
- ► Tub is thoroughly inspected before shipment
- ► New: Air jet system now available, more info on page 2

Tub Colors:

WH Matte White
WH-GL Gloss White



Dimensions of fixture are nominal and specifications subject to change without notice.

Cat. No. AIR KIT 1, AIR KIT 2





- A AIR JET Bottom air jets for maximum bubble action.
- B BLOWER The heart of the massage system.
- C MANIFOLD Double back flow security prevention device.
- D FLEXIBLE PVC HOSING IAPMO certified.
- E MAIN AIR INTAKE HOSE High temperature and pressure resistant.

Air Kit is installed in tub before shipment

Features:

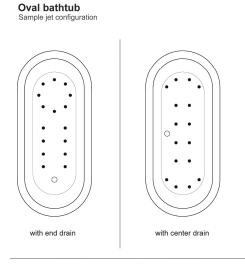
- ► 750 Watt blower motor operates system
- ► 300 Watt air heater warms air
- ► System powered by 120V
- ▶ 16 brass air jets placed in bottom of tub
- ► Each air jet has 24 holes
- ► Air jet caps available in white (AIR KIT 1) or black (AIR KIT 2)
- ► Includes 1¼" x 3' main air hose plus 11/4" x 9' extension hose
- ► Automatic system purge after each use
- ► Automatic safety timer turns off system after 20 minutes
- ► Includes water tight remote control
- ► Compatible with most acrylic, copper and resin tubs with no feet
- ▶ Not available with cast iron tubs or tubs with feet

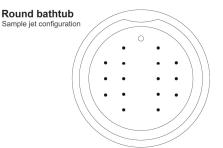
INSIDE TUB VIEW - WILL VARY BY TUB DESIGN

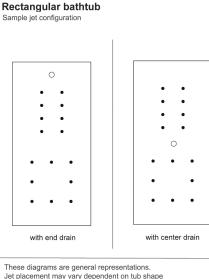




Remote







Jet placement may vary dependent on tub shape

